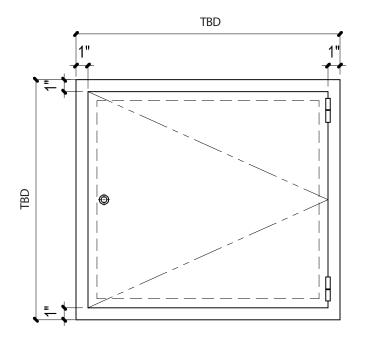
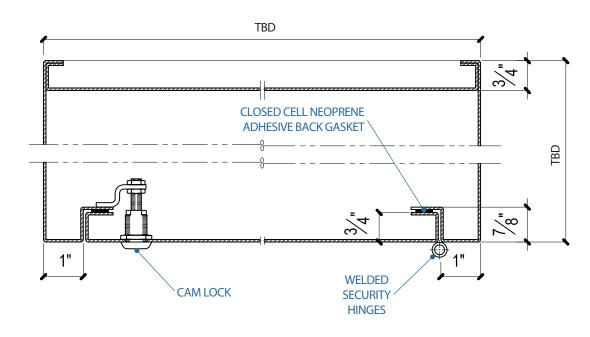
Made in the US since 1941 WALL MOUNTED CABINET 16 GA. S/S HEAVY DUTY CONSTRUCTION



FRONT VIEW



PLAN SECTION

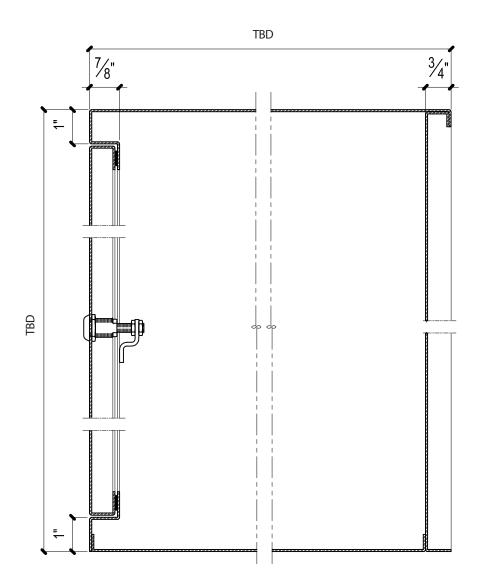
USE FOR ARCHITECT / ENGINEER / CONTRACTOR APPROVAL

Job name		
Date	QTY	Contractor
Model No.	Customer	Architect/Engineer



Performance Through Stainless!

Made in the US since 1941 WALL MOUNTED CABINET 16 GA. S/S HEAVY DUTY CONSTRUCTION



SIDE SECTION

USE FOR ARCHITECT / ENGINEER / CONTRACTOR APPROVAL

Job name		
Date	QTY	Contractor
Model No.	Customer	Architect/Engineer



Performance Through Stainless!

43 South Linden Ave South San Francisco CA 94080 Ph (650) 589-4231 Fax (650) 589-3981 www.berlinusa.com